
4 Elements / Components



4 Elements / Components *Quick, Free Response Session*

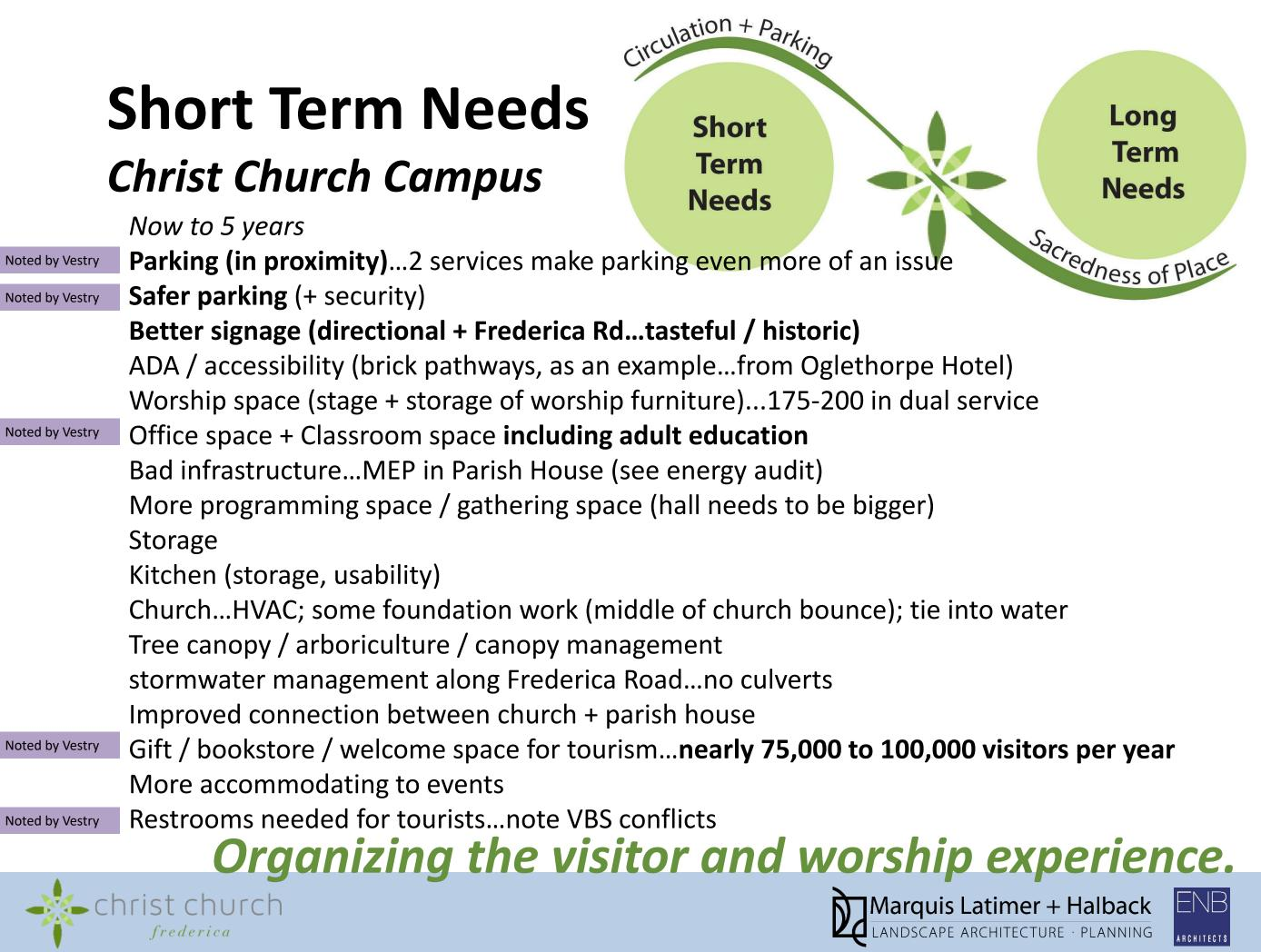


Organizing the visitor and worship experience.



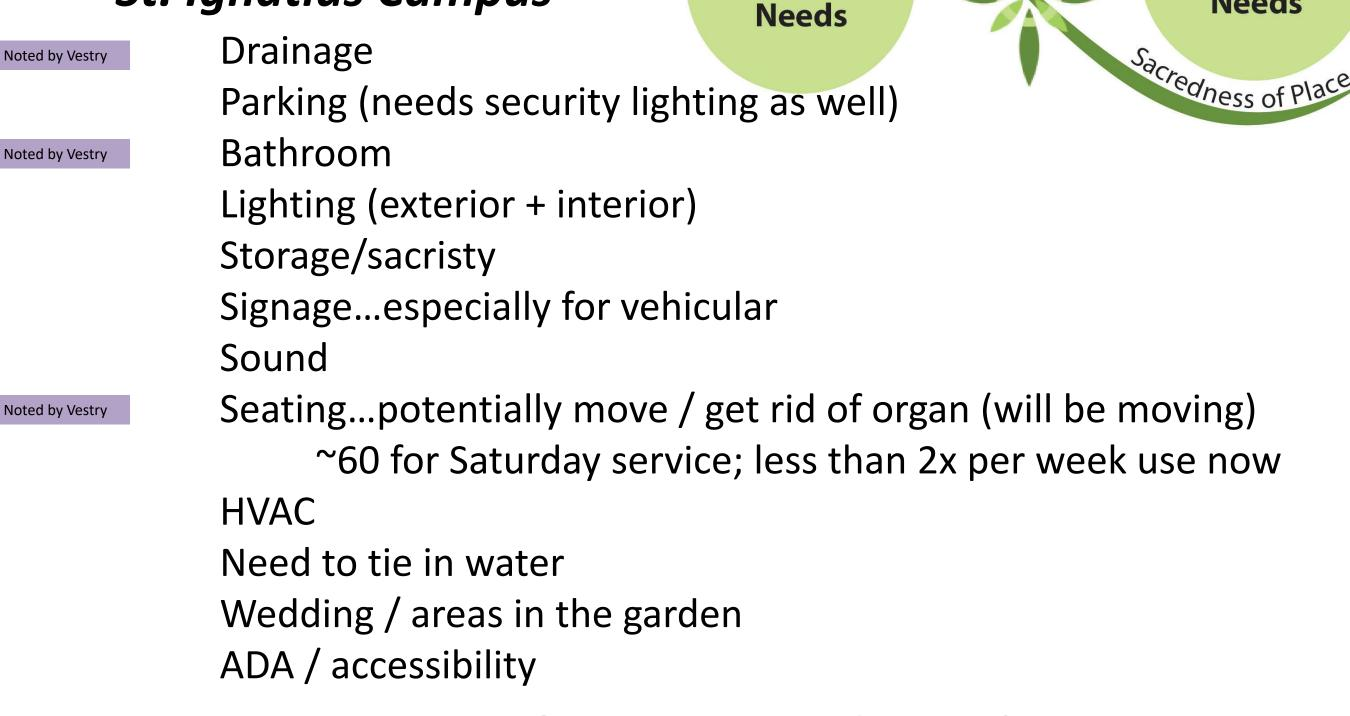






Short Term Needs

St. Ignatius Campus



Organizing the visitor and worship experience.

Circulation + Parkino

Short

Term







Long

Term

Needs

Long Term Needs Christ Church Campus

Next 5-20 years Enlarged (or new) worship space to

accommodate 300-400 (note funerals)

Community events (ex. wedding reception areas @ Wesley Garden)...indoor + outdoor

Circulation + Parking

Short

Term

Needs

Long

Term

Needs

Sacredness of Place

Marquis Latimer + Halback

IDSCAPE ARCHITECTURE · PLANNING

ARCHITECTS

- Cemetery expansion (may be out of space in 20 years)...speak with Oscar
- Enlarged parking and access (to back property)
- Historic preservation
- Generate revenue in space to offset potential decline in membership
- Relationship with the NPS
- Housing opportunities (but note Honeycreek, Diocesan retreat center)
 - note Marsh's Edge was heavily supported
 - staff housing, but not necessarily on campus
 - theological / seminary remote campus?
 - youth center? (note there was some discussion of Dodge house)
 - church school (early childhood education / preschool;
 - St. Williams/FBC/UMC have one/are going to) Epworth by the Sea

Organizing the visitor and worship experience.



Long Term Needs

St. Ignatius Campus

Long Short Term Term **Needs Needs** Add appropriate bathrooms Sacredness of Place or additional building (more privacy) Parish hall (single with kitchenette, bathrooms) Expanded parking **Historic preservation** Demere Road access (right / left turn areas)

Circulation + Parkino

Organizing the visitor and worship experience.



